Product specification

Model No.	TH-65LFE7	TH-50LFE7	TH-42LFE7			
DISPLAY						
Screen Size	65-inch (1,639 mm)	50-inch (1,270 mm)	42-inch (1,065 mm)			
Panel Type	LCD VA Panel/E-LED	LCD VA Panel/E-LED	LCD IPS Panel/D-LED			
Aspect Ratio	16:9	16:9	16:9			
Effective Display Area (W x H)	1,429 x 804 mm (56.3" x 31.7")	1,096 x 616 mm (43.2" x 24.3")	928 x 522 mm (36.6" x 20.6")			
Number of Pixels (H x V)	1,920 x 1,080 pixels	1,920 x 1,080 pixels	1,920 x 1,080 pixels			
Brightness	350 cd/m ²	350 cd/m ²	350 cd/m ²			
Contrast Ratio	5,000:1	5,000:1	1,200:1			
Response Time	6.5 ms (G to G)	9.5 ms (G to G)	8.0 ms (G to G)			
Viewing Angle	176°/176°	176°/176°	178°/178°			
Panel Surface Treatment	Anti-glare treatment					
CONNECTION TERMINAL						
HDMI In	HDMI Type A Connector x 2					
DVI-D In/Audio In (L/R)	DVI-D 24-pin x 1/Stereo Mini Jack (M3) x 1 (Shared with PC In)					
PC In/Audio In (L/R)	Mini D-sub 15-pin x 1/Stereo Mini Jack (M3) x 1 (Shared with DVI-D In)					
5V Charge Out	5 V 500 mA (Max)					
CONTROL						
Serial	D-sub 9-pin x 1, RS-232C Compatible					
LAN	RJ45 x 1 10 BASE-T/100BASE-TX, Compatible with PJLink™					
IR In/Out	Stereo Mini Jack (M3) x 1/ x 1					
AUDIO						
Audio Out		Stereo Mini Jack (M3) x 1				
Built-in Speaker	20 W [10 W + 10 W] (10% THD)					
ELECTRICAL						
Power Requirements		110-127/220-240 V AC, 50/60 Hz				
Power Consumption	135 W	95 W	95 W			
Power off Condition	0.4 W	0.4 W	0.4 W			
Stand-by Condition	0.5 W	0.5 W	0.5 W			
MECHANICAL						
Dimensions (W x H x D)	1,458 x 840 x 52 mm (57.4" x 33.1" x 2.1")	1,126 x 652 x 53 mm (44.4" x 25.7" x 2.1")	963 x 566 x 77 mm (38.0" x 22.3" x 3.1")			
Bezel Width	10.8 mm (0.5") (L/R/T), 17.9 mm (0.7") (B)	11.9 mm (0.5") (L/R/T), 17.7 mm (0.7") (B)	12.5 mm (0.5") (L/R/T), 22.1 mm (0.9") (B)			
Weight	Approx. 33.5 kg (73.9 lbs.)	Approx. 14.5 kg (32.0 lbs.)	Approx. 9.5 kg (21.0 lbs.)			
Pitch of Wall-hanging	VESA Compliant 400 x 400 mm (15.8" x 15.8")	VESA Compliant 400 x 200 mm (15.8" x 7.9")	VESA Compliant 200 x 200 mm (7.9" x 7.9")			
ENVIRONMENTAL	Terrereburg 000 1: 40		(Nep Condensation)			
Operating Environment	Temperature: 0°C to 40 °C (32 °F to 104 °F) / Humidity: 20 % to 80 % (Non Condensation)					

Optional Accessory

Pedestal **TY-ST65PE7**





Early Warning Software **ET-SWA100**

Panasonic

Weights and dimensions shown are approximate. Specifications and appearance are subject to change without notice. Product availability differs depending on region and country. This product may be subject to export control regulations. The PJLink trademark is an application trademark in Japan, the United States, and other countries and regions or registered trademarks. HDMI, the HDMI logo, and High-Definition Multimedia Interface are trademarks or registered trademarks of HDMI Licensing LLC in the United States and other countries. Crestron Connected™ is a trademark of Crestron Electronics, Inc. All other trademarks are the property of their respective trademark of womers. Images on screen are simulated. © 2014 Panasonic Corporation. All rights reserved.

Feature

- Digital ZoomPower ON Screen Delay
- Bezel Adjustment
- 1:1 Pixel mode
- Automatic Picture Position
- Button Lock
- ECO Mode
- Screen Saver
 PC Power Management

• Early Warning Software compatible

HDMI Power Management

Input Lock

• Input Search

DVI-D Power Management



All information included here is valid as of May 2014. CT14-G02PF-LFE Printed in Japan.

Panasonic



Standard LED Display with a Stylish Design for Professional Use













LFE7 Series

	→ Narrow	Port ait
--	----------	----------

	TH-65LFE7	TH-50LFE7	TH-42LFE7	
Screen Size	65-inch	50-inch	42-inch	
Brightness	350 cd/m ²			
Power Consumption	135 w	95 w	95 w	
Panel	LCD VA/E-LED		LCD IPS/D-LED	
Orientation	Landscape / Portrait			

Slim & Stylish

A Stylish Design for Both Signage and Conference Room Use

The narrow bezel cabinet, from which all unnecessary decorations have been eliminated, draws the viewer's attention directly to the image, for an eye-catching appearance in commercial facilities. Installation in a company conference room or reception desk also enhances the surrounding interior design to create a highly attractive space.

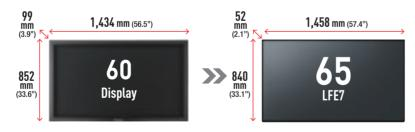


The TH-65LFE7 Provides a Step Up in Size for Replacing a 60-inch Model

The narrow bezel does away with all unnecessary decorations. The bezel width is slimmer than those of previous model,* and the TH-65LFE7 is about the same size as our previous 60-inch models. An existing cabinet can be used as is, while increasing the overall screen size.


A Slim Design with Large Screen and Narrow 10.8 mm (0.5") Bezel

The TH-65LFE7 has the slim design which combines a 10.8 mm (0.5")* bezel and a depth of only 52 mm (2.1")*. There is less visual bulk, so the display seems to blend into its surroundings. This makes the image stand out even more, for greater, eye-catching visibility.



*Compared with the previous 60-inch model

*The narrow bezel of the TH-50LFE7/TH-42LFE7 allows it to save space even when it is the same screen size as a previous plasma displa



*As for the TH-65LFE7 only. The TH-50LFE7 has an 11.9 mm (0.5") bezel (L/R/T) and a depth of 53 mm (2.1"), and the TH-42LFE7 has a 12.5 mm (0.5") bezel (L/R/T) and a depth of 77 mm (3.1").

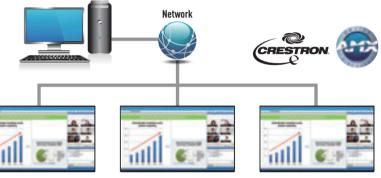
Connection Terminals for Professional Use

Versatile Input Terminals and Speakers as Standard Equipment Usage Examples for **New Connection Terminals** Input terminals (HDMI x2, DVI-D, PC-IN) and control terminals (RS-232C, LAN) are provided Stick PC to meet a variety of needs for signage use. Versatile input signal compatibility also enables **LFE7** series use as a conference monitor. Speakers complete with an equalizer are built-in for clear sound when used for videoconferences. No need fo AC adaptor 5V Charge Out terminal lets you power a stick PC from the display. © (.....) © so there is no need to connect an CHARGE AC adaptor. This makes it easy SERIAL DC5V 500mA LAN to show a browser during presentations, and to operate a New 5V Charge signage player. Out

, HDMI2 , HDMI1					
	0 []]]]] 0	\odot	\odot	o o	
HƏMI AV IN 🕣	DVI-D IN €	AUDIO OUT ⊖•	AUDIO IN ⊕	PC IN ⊕	L/
New HDMI ×2					

LAN Control Connection

The LFE7 Series can be controlled by LAN or RS-232C. You can configure the display into your existing control system, and you can control several devices simultaneously. It also supports AMX or Crestron Connected™ LAN control.



Flexible Installation

Portrait and Multi Display Configurations

The thin, lightweight LFE7 Series can be installed vertically to meet a wide range of installation needs. And a 5x5 multi display configuration is also possible, making it easy to create a video wall.



Stereo Mini Jack (M3)

• IR IN/OUT (infrared signal) Connection

When the displays are configured in a daisy connection, the input/output of their infrared signals can be simultaneously controlled with the remote control.

